





CATALOGUE 111

Plugs and couplings



































06/2016

Rohrman Schweisstechnik

Torches and more ... Partner for welding distributors

Rohrman Schweißtechnik – a family company with more than 40 years of experience in welding technology.

We offer a variety of products for welding such as:

- · TIG torches in different styles
- · TIG spare parts and accessories
- · TIG extension packages
- · MIG/MAG torches in different styles
- · MIG/MAG spare parts and accessories
- · MIG/MAG extension- and interconnection cable packages
- · Electrodes-, earth clamps- and cables
- · Welding helmets
- · Flame cutting torches, hoses and accessories
- · Carbon arc gouging torches and accessories

In addition to standard torches we are specialized in \mathbf{T} ungsten Inert \mathbf{G} as Welding. The wide range of products enables us to provide optimal solutions for different welding applications.

Please ask your welding distributor or feel free to contact us.



Rohrman Schweisstechnik

Tel.: +49(0)2162/106065-0Fax: +49(0)2162/106065-55www.rohrman.de · info@rohrman.de







Plugs and couplings

Suitable for the welding equipment of the producer:

Air Liquide	1.1
Apex	7.6
Bester	7.6
Castolin	5.5 5.6 5.7 5.8 7.10 7.11
CEA	6.1 6.3 14.1
Cebora	5.5 5.6 5.7 5.10 6.1 10.4 14.1
Cemont	7.14
Cife	7.6 14.4
Cloos	2.7 (2.8 (3.1 (3.2 (3.3 (3.7 (5.8 (5.11 (6.1 (6.2 (15.1 (15.2
Dalex	3.1 (5.5 (5.6 (5.7 (7.10 (7.11 (16.1
DECA	3.6
D+L	5.5 5.6 5.7
Easy 300	7.6
Elektra-Beckum	7.15
Elmatechnik	7.10
Erfi	7.6
Ergus	7.6
Esab	2.1 (3.9) 23.1
ESS	3.1 (3.6 (5.5 (5.6 (5.7 (5.8 (17.1 (30.1 (30.2 (3
Esseti	2.8 3.7 5.11 16.2
EWM	5.5 5.6 5.7 8.2 12.3 14.4 19.1
Format	7.6
Fimer	7.1
Fronius	5.5 5.6 5.7 6.1 6.2 9.1 14.4 37.1 37.2
GALAGAR	5.8
GYS	3.6
Hermann	5.3
Jäckle	5.5 (5.6 (5.7)7.10
Kemppi	4.1 4.2 4.5 7.1 7.4 7.5 10.1 10.2 24.1
Kjellberg	5.5 (5.6 (5.7) (7.11)
Lincoln	4.1 5.2 5.5 5.6 5.7 6.1 6.2
Lorch	3.4 5.5 5.6 5.7 6.3 7.10 9.3 17.2
	· — — — —

L-Tec 5.5 5.6 5.7	
Mahe 5.5 5.6 5.7	
Merkle 3.1 3.2 3.3 5.5 5.6 5.7	
Messer 3.1 3.2 3.3 5.5 5.6 5.7	
MIGATRONIC 6.3 7.6 8.1 8.5 14.4	
Migomat 5.5 5.6 5.7 7.10	
Miller 5.2 6.1 6.2 14.1 14.4	
nimak 5.5 5.6 5.7	
Oerlikon 3.5 5.5 5.6 5.7 6.1 6.2 7.14	
Pegas 14.4	
Platec 5.7	
Protec 7.6	
Rehm Tiger 17.2	
Röwac 5.5 5.6 5.7 5.8 14.4 37.1 37.2	
Salteco 7.10	
Sechy 7.1	
Selco 4.5 5.8 7.16	
SOL 3.7 5.11 7.6	
Solter 5.8	
Starweld 14.1 14.4	
STEL 3.1 3.2 3.3 4.1 7.6	
Schweißring 7.6	
SWP 2.1	
Technolit 5.8	
TELWIN 3.1 3.2 3.3 14.4	
Thermal Arc 8.5	
Thermal Dynamics 8.5	
UTP 4.1 4.2 4.5 5.5 5.6 5.7	
WECO 14.1 17.2	
Weldotec 5.8	
Woltersdorf 3.7 5.11 7.6	
WTL 14.4	

Note

The survey gives information to the plugs matching the different power sources.

To compair the design and the lay-out of the drawings give more information on the plugs.

Other combinations may be possible

Legend

*The plugs shown in this catalog are compatible with the product of the original manufacturer.

It may concern however non- original parts.

The denomination of the manufacturer serves exclusively better identification.

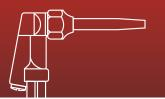
No connection with Rohrman Schweisstechnik GmbH exists.

**More suitable welding plants are listed in the machine list.

Copyright

All texts, photos, designs and othe information publicated be subject to the authorisation of Rohrman Schweisstechnik, unless otherwise indicated, the copyrirght of Rohrman Schweisstechnik GmbH.

Any copy of this catalogue, even in part, is only authorized with the explicit written approval of Rohrman Schweisstechnik GmbH.







Plugs and couplings, 1 pin



Plugs and couplings, 2 pin

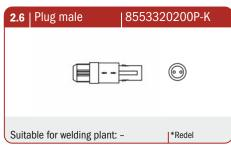














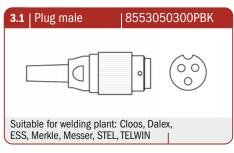




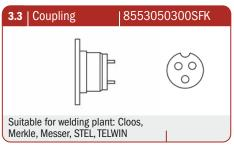




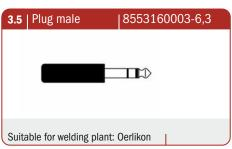
Plugs and couplings, 3 pin



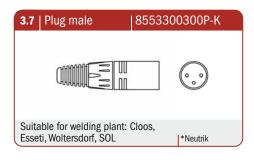


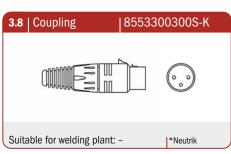






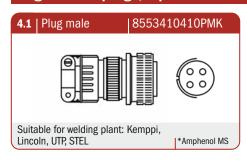


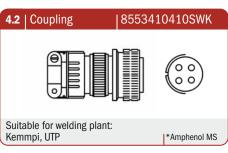




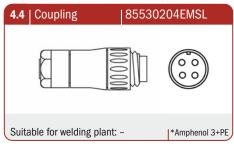


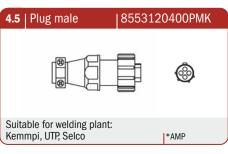
Plugs and couplings, 4 pin



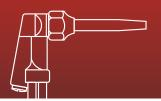








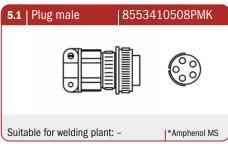


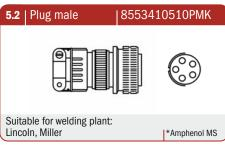


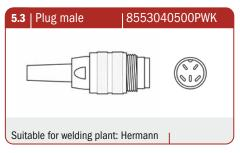


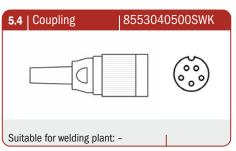


Plugs and couplings, 5 pin








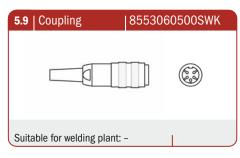




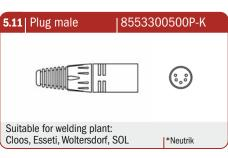


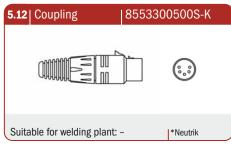




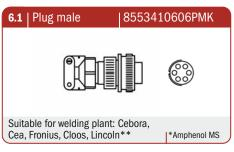


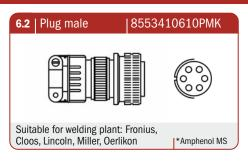




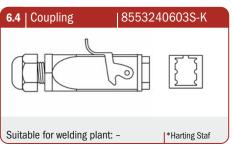


Plugs and couplings, 6 pin







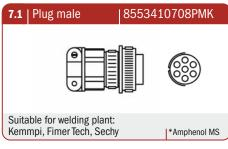


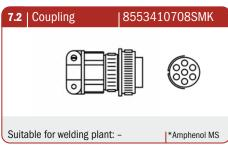


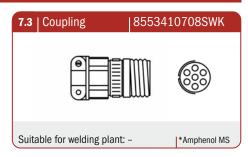












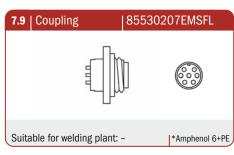






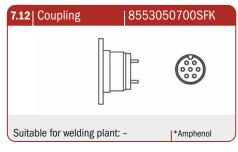






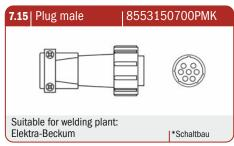






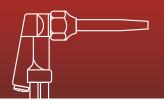








^{**}More suitable welding plants are listed in the machine list.



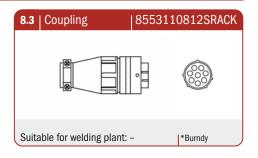




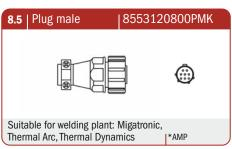
Plugs and couplings, 8 pin



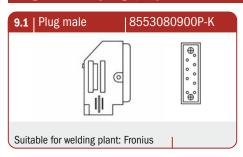


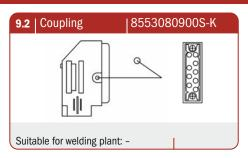






Plugs and couplings, 9 pin



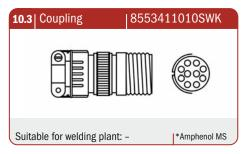




Plugs and couplings, 10 pin









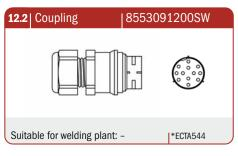






Plugs and couplings, 12 pin





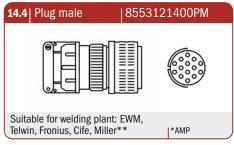


Plugs and couplings, 14 pin









Plugs and couplings, 15 pin

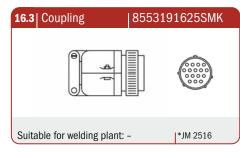




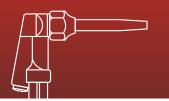
Plugs and couplings, 16 pin







^{**}More suitable welding plants are listed in the machine list.





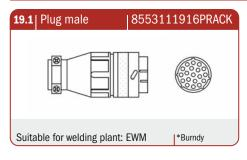


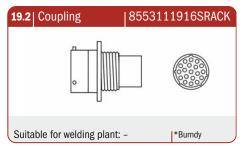
Plugs and couplings, 17 pin





Plugs and couplings, 19 pin





Plugs and couplings, 23 pin



Plugs and couplings, 24 pin



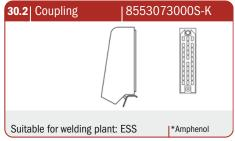




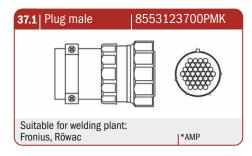


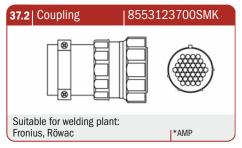
Plugs and couplings, 30 pin





Plugs and couplings, 37 pin







More information may be obtained from your dealer.



